

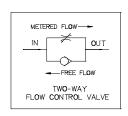
FLOW CONTROL VALVE

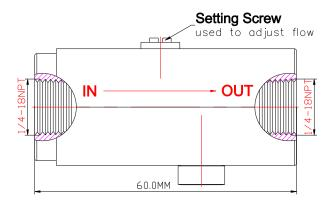
Descriptions

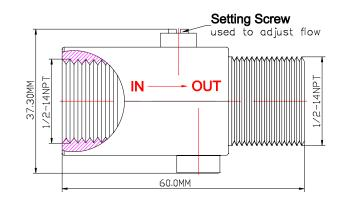
Flow control valve combines a ball check and needle valve to provide effective speed control and fast close function. Flow adjustment can be made under pressure.

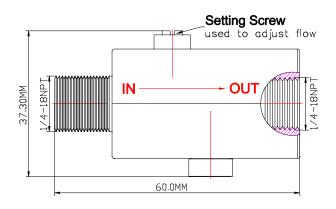
When turning the manual handle clockwise and with the working pressure entering the IN port, a tapered needle acts as a fixed orifice, the effective size of this orifice is increased as tapered needle is opened controlling flow to out port.

In the opposite direction, when reverse pressure flow exceeds the spring force, the spring biased ball inside the spring is unseated allowing free flow through it.















Ordering Ref: MV 6248055-H

Ordering Ref: MV 6248056-H

Specification

Specification				
Control Application	2-Way, Needle and Spring Biased Ball Operated, Provides controlled flow in one direction(as arrow) and allows full flow in the opposite	Distinctions		
Working Media	Oil	Ordering Ref No	Port Connection Size	Net Weight
Max Working Pressure	6,000psi(413.7bar)		· · · · · · · · · · · · · · · · · · ·	
Temperature Range	- 30°C to 120°C Other Temperature Ranges available. Consult Factory	MV 6248055-H: MV 6248056-H:	IN & OUT Ports :1/4"-18NPT F IN Port : ½"-14NPT F, OUT Port : ½"-14NPT M	230gm 250gm
Material(Valve Body)	316 L	MV 6248057-H :	IN Port :1/4"-18NPT M, OUT Port : %"-18NPT F	240gm
Exterior Shape	Hexagon A/F28.5 mm (1 ¹ / ₈ ")			
Orifice Size	Ø2.6mm(⁷ / ₆₄ ")			
Seal Material	Nitrile Rubber(NBR) Other Seal Material are Available Upon Request			
Flow Rate	Cv = 0.23			

^{**}Measurement stated are with tolerance of +/-10%. Optional Parts/Material are available upon request.